Registration at www.noimmo.lt

and access to Download Center.

User Guide.

Currently, all the users of www.noimmo.lt can see the price and description of any device or equipment without registration.

To pay for the goods by PayPal use “BuyNow” button, to have access to Download Centre file you have to be registered at www.noimmo.lt.

Registration will not take long and is completed in several steps:

1. There is a big link **“REGISTRATION”** highlighted in red under the “LOGIN” button on the home page:

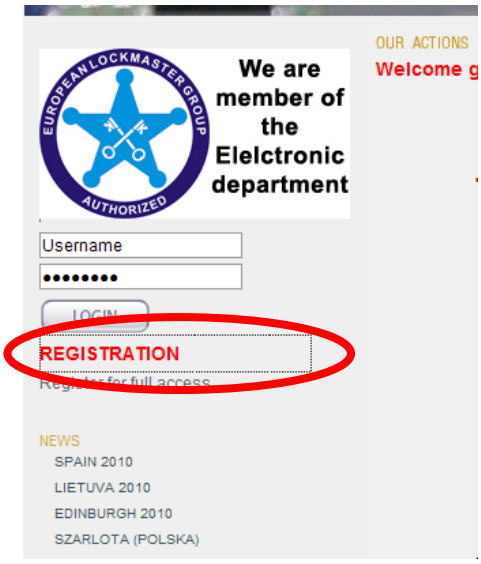

Click the button and get to a new user registration form.

2. Here you fill out the optional and required fields (fields marked with red asterisks”*” are required). You must fill out your valid email address or if you are already a www.noimmo.lt buyer then fill out the address you sent to the seller earlier. The information in the picture is given as an example. When you have filled out the form click “SEND”.

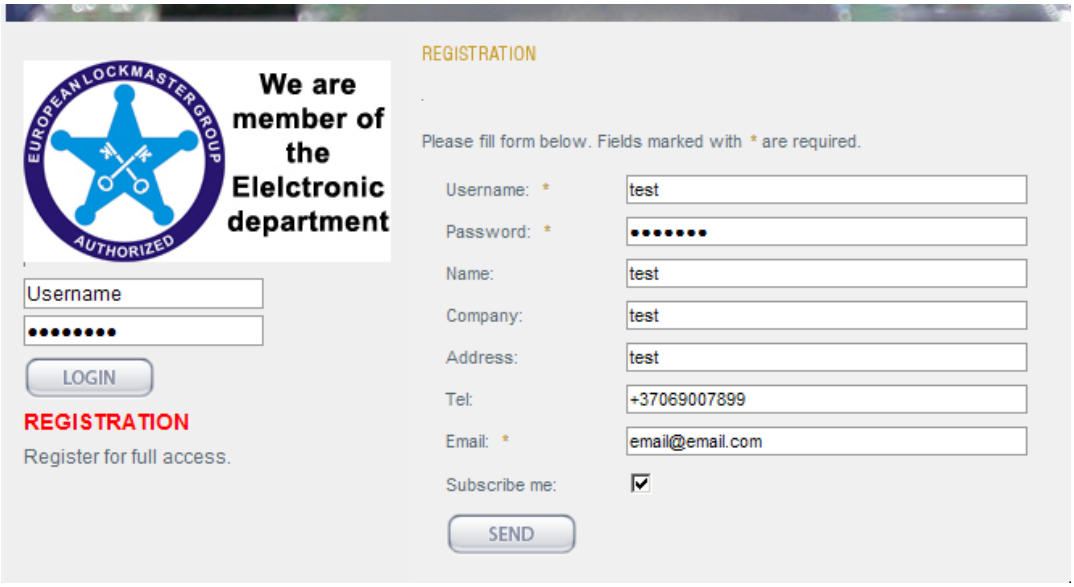

3. If the registration has been completed you will see the following inscription:

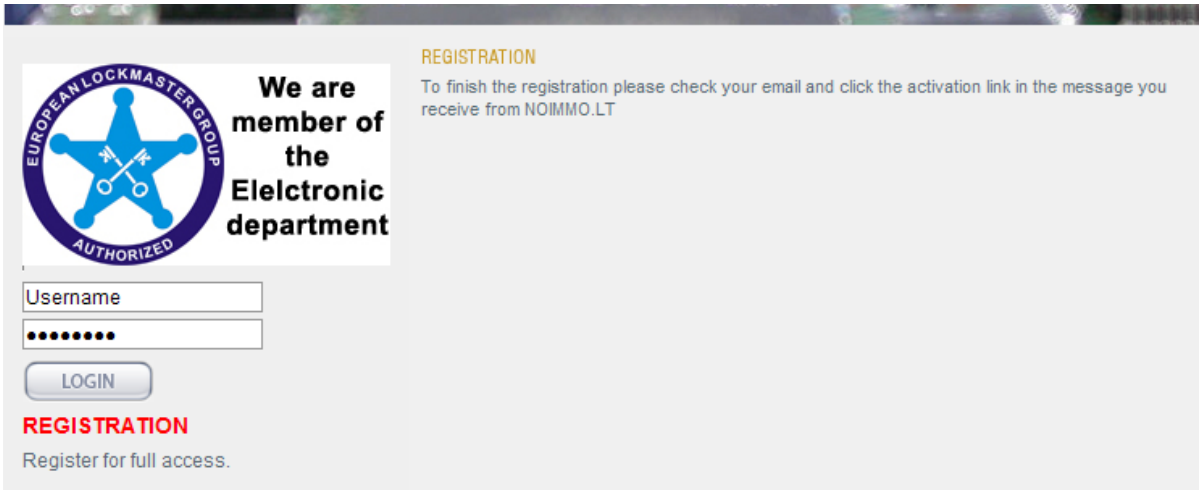

4. Now you can enter the site using your Username and password. Enter your name and password, click“LOGIN”. If the login has been successful the form will look the following (given as an example):



Now you have access to “DOWNLOAD CENTRE” file where you can download all the necessary documents, manuals, drivers and software you have acquired.

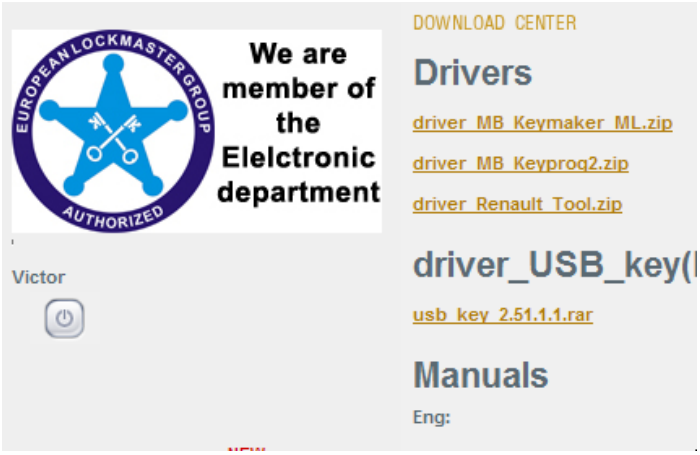

You can see “Programs” section in “DOWNLOAD CENTER” file only if you registered the purchase at your email address.